

CONTENTS

1	Introduction	3
2	Treasury Management Overview	6
3	Treasury and Prudential Indicators: Limits to Borrowing Activity	11
4	Prospects for Interest Rates	14
5	Borrowing and Debt Strategy 2024/25 - 2033/34	15
6	Treasury Management Limits on Activity	17
7	Investment Strategy 2024/25 - 2033/34	18
8	Investment Counterparty Selection Criteria	21
9	Treasury Management Scheme of Delegations	25
10	Policy on the use of External Service Providers	26
11	Member and Officer Training	27
12	Use of Brokers	27
13	Car Loan Scheme	28

1 Introduction

- 1.1.1 The Council is required to operate a balanced budget, which broadly means that cash raised during the year will meet cash expenditure. A key objective of the treasury management operation is to ensure that this cash flow is adequately planned, with cash being available when it is needed. Surplus monies are invested in low risk counterparties or instruments commensurate with the Council's low risk appetite, which allow adequate liquidity initially before considering investment return.
- 1.1.2 The treasury management service is also involved in funding the Council's capital programme. The Corporate Capital Strategy provides a guide to the borrowing needs of the Council and the longer term cash flow planning to ensure that the Council can meet its capital spending obligations. The management of longer term cash may involve arranging long or short-term loans, or utilising longer term cashflow surpluses. On occasion any debt previously drawn may be restructured to meet Council risk or cost objectives.
- 1.1.3 CIPFA defines treasury management as:

"The management of the local authority's borrowing, investments and cash flows, including its banking, money market and capital market transactions; the effective control of the risks associated with those activities; and the pursuit of optimum performance consistent with those risks."

1.1.4 Whilst any commercial initiatives or loans to third parties will impact on the treasury function, these activities are generally classed as non-treasury activities, (arising usually from capital expenditure), and are separate from the day-to-day treasury management activities.

1.2 Reporting requirements

Corporate Capital Strategy 2024/25 - 2033/34

- 1.2.1 The CIPFA 2021 Prudential and Treasury Management Codes required all local authorities to prepare an additional report, a capital strategy report, which will provide the following:
 - a high-level long-term overview of how capital expenditure, capital financing and treasury management activity contribute to the provision of services;
 - an overview of how the associated risk is managed;
 - the implications for future financial sustainability.

- 1.2.2 The aim of this Capital Strategy is to ensure that all elected members fully understand the overall long-term policy objectives and resulting capital strategy requirements, governance procedures and risk appetite.
- 1.2.3 The Corporate Capital Strategy is reported to Full Council to ensure that all elected members fully understand the capital programme and how it is managed, including the governance procedures and risk appetite the strategy represents.
- 1.2.4 The Corporate Capital Strategy details capital expenditure, investments and liabilities and treasury management in sufficient detail to allow all members to understand how stewardship, value for money, prudence, sustainability and affordability will be secured.
- 1.2.5 The Corporate Capital Strategy includes the Council's minimum revenue provision (MRP policy) and key prudential indicators relating to the cost and affordability of the Council's capital plans which were previously reported as part of the Treasury Management Strategy. There are strong links between the two strategies, as the Council's approach to treasury management, which represents a key influence on the capital programme, is a critical component of its capital planning.

Treasury Management Strategy 2024/25 - 2033/34

- 1.2.6 The Council is required to receive and approve, as a minimum, three main reports each year, which incorporate a variety of policies, estimates and actuals. These reports are required to be adequately scrutinised by a committee before being recommended to the Full Council. This role is undertaken by the Audit Committee.
- 1.2.7 <u>A Treasury Management Strategy</u> (this report) This will provide members with an outline of how investments and borrowings are to be organised in coming years, including an Invesment Strategy and relevant indicators.
- 1.2.8 <u>A Mid-Year Treasury Management Report</u> This will update members with the current capital position, amend indicators as necessary, and state whether the treasury operations are meeting the strategy or whether any policies require revision.
- 1.2.9 <u>An Annual Treasury Report</u> This provides details of a selection of actual prudential and treasury indicators and actual treasury operations compared to the estimates within the strategy.
- 1.2.10 In addition to these reports Audit Committee receives quarterly monitoring reports to update on treasury activity.

- 1.2.11 The Treasury Management Strategy covers the following areas:
 - the current treasury position and borrowing structure;
 - debt and investment projections;
 - · limits to borrowing activity;
 - prospects for interest rates;
 - the borrowing and debt strategy;
 - limits on treasury management activity;
 - investment strategy;
 - investment counterparty selection;
 - treasury performance indicators;
 - · scheme of delegations;
 - policy on use of external service providers;
 - member and officer training;
 - use of brokers;
 - car loan scheme.
- 1.2.12 The Council's capital expenditure plans, minimum revenue provision (MRP) policy, and associated prudential indicators which had previously been reported as part of the Treasury Management Strategy are reported as part of the Council's Corporate Capital Strategy.
- 1.2.13 The elements covered within the Treasury Management and Corporate Capital Strategy meet the requirements of the Local Government Act 2003, the CIFPA Prudential Code, The Department for Levelling Up, Housing and Communities (DLUHC) MRP Guidance, the CIPFA Treasury Management Code and the DLUHC Investment Guidance.

1.3 Capital Programme 2023/24 - 2033/34

1.3.1 The Council's capital programme, which is approved through the Council's Corporate Capital Strategy, is a key driver of treasury management activity. Approved expenditure which is not financed through other means must be met via borrowing activity and must be considered within the Council's treasury and prudential indicators. The capital programme is summarised below.

	2023/24 Forecast £m	2024/25 Estimate £m	2025/26 Estimate £m	2026/27 Estimate £m	2027/28 to 2033/34 Estimate £m
Non-HRA	41.585	51.289	74.010	50.578	189.383
HRA	33.163	30.836	13.214	14.400	157.777
Total	74.748	82.125	87.224	64.978	347.160
Financed by:					
Capital receipts	5.433	6.023	1.656	0.060	9.000
Capital grants	34.535	35.150	56.159	23.212	73.321
Contributions	2.179	4.216	0.496	0.300	2.100
Revenue	15.494	14.471	13.570	14.856	159.989
Net financing need for the year	17.107	22.265	15.343	26.550	102.750

2 Treasury Management Overview

2.1 The treasury management function ensures that the Council's cash is organised in accordance with the relevant professional codes, so that sufficient cash is available to meet this service activity. This will involve both the organisation of the cash flow and, where capital plans require, the organisation of borrowing facilities. The strategy covers the relevant treasury/prudential indicators, the current and projected debt positions and the Annual Investment Strategy.

2.2 Current Treasury Position and Borrowing Structure

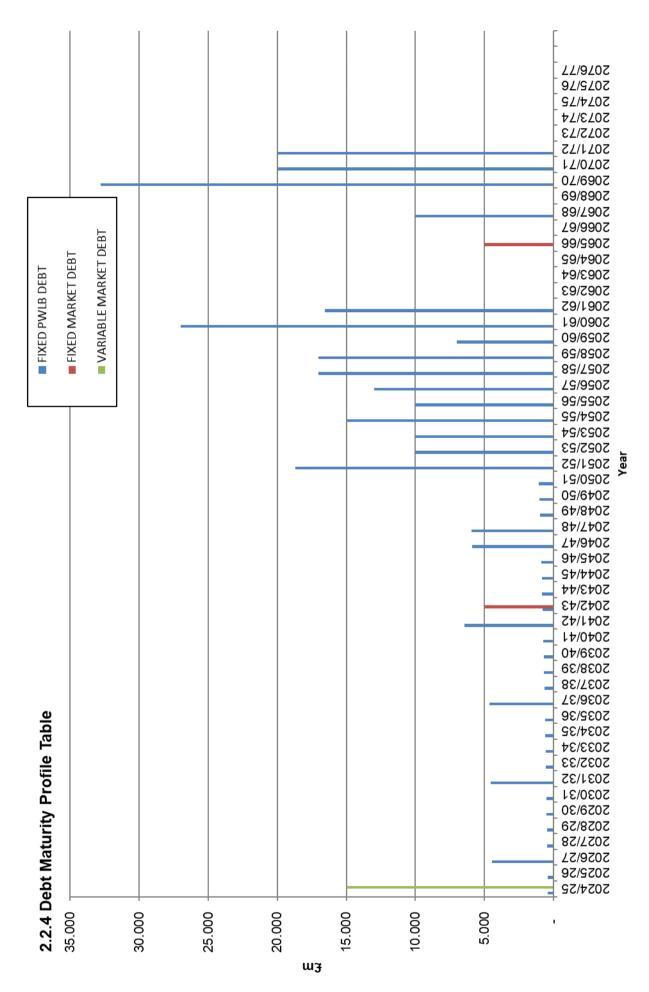
2.2.1 The Council's current treasury position is highlighted in the following table.

	31/3/2023 (2022/23) Actual £m	Actual Rate 2022/23 %	31/3/2024 (2023/24) Forecast £m	Forecast Rate 2023/24 %
External Borrowing				
Fixed Rate - PWLB ¹	290.568	3.559	290.174	3.560
Fixed Rate - Market	10.000	4.423	10.000	4.423
Variable Rate - Market	15.000	4.658	15.000	4.658
Total Borrowing	315.568	3.653	315.174	3.640
Investments				
Banks	(1.500)		(2.500)	
Local Authorities	(63.000)		(10.000)	
Central Government	(20.000)		(25.000)	
Money Market Funds	(5.000)		(5.000)	
Total Investments	(89.500)	1.662	(42.500)	4.800
Net Borrowing	226.068		272.674	

- 2.2.2 In addition, the Council is responsible for its proportion of the former West Midlands County Council (WMCC) debt that is repayable by a 10% sinking fund over 40 years (2 years still outstanding) and the interest rate is set each year by Dudley MBC based on the average cost of borrowing in the year. The estimated debt outstanding at 31 March 2024 will be £2.404 million and the average rate of interest for 2024/25 is estimated at 4.178%.
- 2.2.3 The maturity structure of the Public Works Loan Board (PWLB) and market debt is as shown in the table overleaf. This illustrates that the Council has spread the impact of the maturity over several financial years, to minimise refinancing problems at a later date.

6

¹ PWLB: Public Works Loan Board, a branch of the Debt Management Office that lends funds to Local Government.



2.3 Debt Projections 2023/24- 2033/34

2.3.1 The Council's treasury portfolio position at 31st March 2023, with forward projections, is summarised below. The table shows the actual external debt against the underlying capital borrowing need, the Capital Financing Requirement (CFR), highlighting any 'under' or 'over-borrowing'.

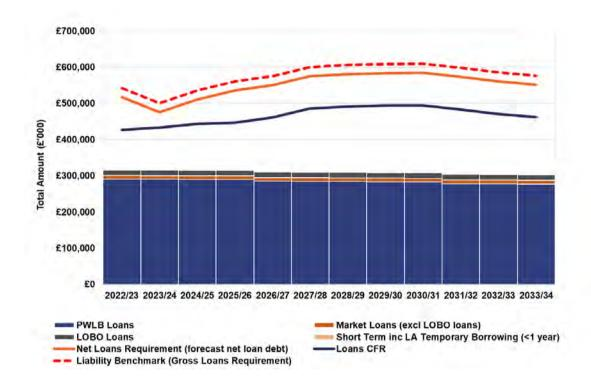
	, J J					
	2022/23	2023/24	2024/25	2025/26	2026/27	2027/28
	Outtum	Forecast	Estimate	Estimate	Estimate	Estimate
	£m	£m	£m	£m	£m	£m
External Debt						
Debt at 1 April	315.948	315.568	321.283	331.661	334.414	348.938
Expected	(0.380)	5.715	10.378	2.753	14.524	25.081
change in debt						
requirement						
Debt at 31	315.568	321.283	331.661	334.414	348.938	374.019
March						
Other long-term	50.175	47.197	44.094	40.726	36.680	33.751
liabilities (OLTL)						
Expected	(2.978)	(3.103)	(3.368)	(4.046)	(2.929)	(2.952)
change in OLTL						
OLTL at 31	47.197	44.094	40.726	36.680	33.751	30.799
March						
Gross Debt at	362.765	365.377	372.387	371.094	382.689	404.818
31 March						
Capital	474.521	477.133	484.143	482.850	494.445	516.574
Financing						
Requirement						
Under / (over)	111.756	111.756	111.756	111.756	111.756	111.756
borrowing						

	2028/29 Estimate £m	2029/30 Estimate £m	2030/31 Estimate £m	2031/32 Estimate £m	2032/33 Estimate £m	2033/34 Estimate £m
External Debt						
Debt at 1 April	374.019	379.627	382.233	383.018	371.672	359.118
Expected change in debt requirement	5.608	2.606	0.785	(11.346)	(12.554)	(8.657)
Debt at 31 March	379.627	382.233	383.018	371.672	359.118	350.461
Other long- term liabilities (OLTL)	30.799	27.821	24.783	21.312	17.445	13.590
Expected change in OLTL	(2.978)	(3.038)	(3.471)	(3.867)	(3.855)	(4.157)
OLTL at 31 March	27.821	24.783	21.312	17.445	13.590	9.433
Gross Debt at 31 March	407.448	407.016	404.330	389.117	372.708	359.894
Capital Financing Requirement	519.204	518.772	516.086	500.873	484.464	471.650
Under / (over) borrowing	111.756	111.756	111.756	111.756	111.756	111.756

- 2.3.2 The above table assumes that for each new capital scheme, which requires borrowing, external borrowing is taken. However, each borrowing decision will be reviewed as it arises and should funds allow, and it is deemed to be the most efficient and cost-effective form of borrowing, then existing cash balances will replace the use of external borrowing. This is why the total borrowing forecast at paragraph 2.2.1 is showing £315.174 million compared to £321.283 million. In these instances, the annual change in debt per year (in the table above) will be reduced by the levels of internal funding used, and the underborrowing position will increase.
- 2.3.3 The prudential indicators set within the Corporate Capital Strategy include a number of key indicators to ensure that the Council operates its activities within well-defined limits. One of these is that the Council needs to ensure that its gross debt does not, except in the short term, exceed the total of the CFR in the preceding year plus the estimates of any additional CFR for 2024/25 and the following two financial years. This allows some flexibility for limited early borrowing for future years but ensures that borrowing is not undertaken for revenue purposes.
- 2.3.4 The Chief Executive reports that the Council has complied with this prudential indicator in the current year and that he does not envisage difficulties for the future. This view takes into account current commitments, existing plans, and the proposals in this report.
- 2.3.5 The CFR in each year includes the public finance initiative (PFI/PPP) schemes, finance leases and transferred debt (including former WMCC debt administered by Dudley Council) which are not classified as borrowing but are included within 'other long-term liabilities.
- 2.3.6 Debt projections have been calculated to 2033/34 in line with the ten-year capital programme. Based on estimated capital projects gross debt will peak in 2028/29 at £407.448 million before reducing to £359.894 million by 2033/34. The CFR will peak at £519.204 million in 2028/29 and reducing to £471.650 million by 2033/34. The projections to 2033/34 are shown pictorially in the chart within paragraph 3.4 below.
- 2.4 **Liability Benchmark** As part of the Treasury and prudential codes, each authority is required to produce a liability benchmark to show the authority's actual level of debt compared to the level required to support the CFR. There are four components to the Liability benchmark:
 - Existing loan debt outstanding: the existing loans that are still outstanding in future years.
 - Loans CFR: this is calculated in accordance with the loans CFR definition in the Prudential Code and projected into the future based on approved prudential borrowing and planned provision to repay debt (MRP)
 - **Net loans requirement**: this shows the gross loan debt less treasury management investments at the last financial year-end, projected into the

future and based on its approved prudential borrowing, planned MRP and any other major cash flows forecast.

- **Liability benchmark** (or gross loans requirement): this equals net loans requirement plus short-term liquidity allowance.
- 2.5 The liability benchmark for the Council is show below and shows that whilst, the Council's current borrowing levels remain below the projected CFR, the current projections allow for the current level of underborrowing to be maintained. This position continues to be monitored inline with forecast cashflows and any borrowing decisions will be made inline with the strategy requirements.



- 3 Treasury and Prudential Indicators: Limits to Borrowing Activity
- 3.1 **The Operational Boundary** This is the level beyond which external borrowing is not normally expected to exceed. In most cases this would be a similar figure to the CFR but may be lower or higher depending on the levels of actual borrowing. The projections to 2033/34 are shown pictorially in paragraph 3.4 below.

	2022/23 Outturn £m	2023/24 Forecast £m	2024/25 Estimate £m	2025/26 Estimate £m	2026/27 Estimate £m	2027/28 Estimate £m
Borrowing at 1st April	315.948	315.568	321.283	331.661	334.414	348.938
Other long- term liabilities (PFI/PPP etc.) at 1 st April	50.175	47.197	44.094	40.726	36.680	33.751
Expected change in debt + other long-term liabilities	(3.358)	2.612	7.010	(1.293)	11.595	22.129
Total	362.765	365.377	372.387	371.094	382.689	404.818
Operational Boundary	420.000	420.000	430.000	430.000	440.000	460.000

	2028/29 Estimate £m	2029/30 Estimate £m	2030/31 Estimate £m	2031/32 Estimate £m	2032/33 Estimate £m	2033/34 Estimate £m
Borrowing at 1st April	374.019	379.627	382.233	383.018	371.672	359.118
Other long- term liabilities (PFI/PPP etc.) at 1st April	30.799	27.821	24.783	21.312	17.445	13.590
Expected change in debt + other long-term liabilities	2.630	(0.432)	(2.686)	(15.213)	(16.409)	(12.814)
Total	407.448	407.016	404.330	389.117	372.708	359.894
Operational Boundary	460.000	460.000	460.000	440.000	430.000	410.000

- 3.2 The Authorised Limit for External Debt A further key prudential indicator represents a control on the overall level of borrowing. This is the limit beyond which external debt is prohibited, and this limit needs to be set or revised by Full Council. It reflects the level of external debt which, while not desired, could be afforded in the short term, but is not sustainable in the longer term. Given the current level of underborrowing within the Council, the proposed Authorised Limit is the same as the CFR plus any headroom within the HRA debt limit for each year of the Treasury Management Strategy.
- 3.2.1 This is the statutory limit determined under section 3(1) of the Local Government Act 2003. The Government retains an option to control either the total of all councils' plans, or those of a specific council, although no such

control has yet been exercised. The projections to 2033/34 are shown pictorially in paragraph 3.4 below.

3.2.2 The Council is asked to approve the following Authorised Limit:

	2022/23 Outturn £m	2023/24 Forecast £m	2024/25 Estimate £m	2025/26 Estimate £m	2026/27 Estimate £m	2027/28 Estimate £m
Maximum Allowable Borrowing 31 March (Including HRA Headroom)	447.457	463.352	467.161	470.818	485.809	511.376
Other long-term liabilities (PFI/PPP etc.)	47.197	44.094	40.726	36.680	33.751	30.799
Authorised Limit	494.654	507.446	507.887	507.498	519.560	542.175
	2028/20	2020/30	2020/21	2021/22	2032/33	2033/34

	2028/29 Estimate £m	2029/30 Estimate £m	2030/31 Estimate £m	2031/32 Estimate £m	2032/33 Estimate £m	2033/34 Estimate £m
Maximum Allowable Borrowing 31 March (Including HRA Headroom)	517.493	520.627	521.961	511.187	499.227	491.187
Other long-term liabilities (PFI/PPP etc.)	27.821	24.783	21.312	17.445	13.590	9.433
Authorised Limit	545.314	545.410	543.273	528.632	512.817	500.620

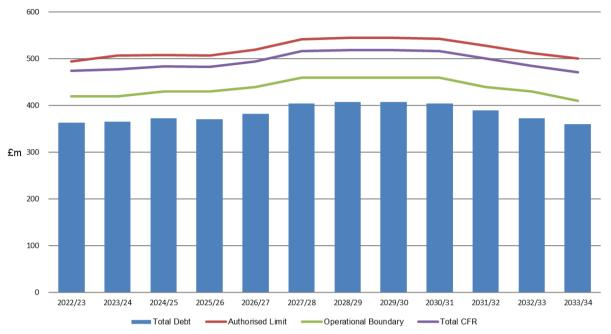
3.3 Separately, through the HRA self-financing regime, the Council is required to set a separate CFR and borrowing limit for its HRA. Historically this was based on a government imposed HRA debt cap (this was set at £179.761 million for the Council); however, this cap was removed by Government in October 2018. The revised limit is based on current HRA borrowing levels and capital expenditure plans; however, any new scheme must be approved separately by members before borrowing can be undertaken.

Limit

	2022/23 Outturn £m	2023/24 Forecast £m	2024/25 Estimate £m	2025/26 Estimate £m	2026/27 Estimate £m	2027/28 Estimate £m
HRA CFR	171.611	179.687	186.256	185.352	184.885	184.399
HRA Debt Limit	190.000	210.000	210.000	210.000	210.000	210.000
	2028/29 Estimate £m	2029/30 Estimate £m	2030/31 Estimate £m	2031/32 Estimate £m	2032/33 Estimate £m	2033/34 Estimate £m
HRA CFR	183.891	183.362	182.812	182.241	181.647	181.029
HRA Debt	210.000	210.000	210.000	210.000	210.000	210.000

3.4 The longer-term forecast position, for the period 2022/23 – 2033/34, in respect to the total debt of the Authority and the operational and authorised limit are shown in the chart below.





3.5 Legislation Changes – Leases (IFRS 16) – From the 1st of April 2020 new legislation was due to be brought in which will change the accounting treatment for leases entered into by the Authority. However due to the impact of Covid-19 this has now been delayed to the 1st of April 2024. Once implemented it will mean that all leased assets will need to be entered on the Council's balance sheet and will therefore have an offsetting debt liability. This will increase the Council's CFR and borrowing requirement, but as these types of instruments include a borrowing facility by the lease provider, it will mean the Council is not required to separately borrow for these schemes. At this time the overall impact of these changes is not fully known, but the intention is to increase all limits by an amount equal to this new lease liability. These changes will be reported to members as soon as the information becomes available.

4 Prospects for Interest Rates

(Source – Link Group November 2023)

4.1 The Council has appointed Link Group as its treasury advisor and part of their service is to assist the Council to formulate a view on interest rates. The following table gives the Link Group central view.

%	Bank	M	oney Rate	es	s PWLB Borrow		
	Rate	3	6	1 year	5 year	25 year	50 year
		month	month				
Current	5.25	5.30	5.60	5.80	5.00	5.50	5.30
Mar-24	5.25	5.30	5.50	5.70	4.90	5.30	5.10
Jun-24	5.25	5.30	5.40	5.50	4.80	5.10	4.90
Sep-24	5.00	5.00	5.10	5.20	4.70	4.90	4.70
Dec-24	4.50	4.50	4.60	4.70	4.40	4.70	4.50
Mar-25	4.00	4.00	4.10	4.20	4.20	4.50	4.30
Jun-25	3.50	3.50	3.60	3.70	4.00	4.30	4.10
Sep-25	3.25	3.30	3.40	3.50	3.80	4.20	4.00
Dec-25	3.00	3.00	3.10	3.30	3.70	4.10	3.90
Mar-26	3.00	3.00	3.10	3.30	3.60	4.10	3.90
Jun-26	3.00	3.00	3.10	3.30	3.50	4.00	3.80
Sep-26	3.00	3.00	3.10	3.30	3.50	4.00	3.80
Dec-26	3.00	3.00	3.10	3.30	3.50	4.00	3.80

- 4.2 The current forecast for market rates reflects a view that the Monetary Policy Committee (MPC) will be keen to further demonstrate its anti-inflation credentials by keeping the official bank rate at 5.25% until at least the midpoint of 2024. It is expected that rate cuts will then commence once both the CPI inflation and wage/employment data are supportive of such a move. Naturally, the timing will be one of fine judgement: cut too soon and inflationary pressures may well build up further; cut too late and any downturn or recession may be prolonged.
- 4.3 The coming months forecasts will be guided not only by economic data releases, clarifications from the MPC over its monetary policies and the Government over its fiscal policies, but also international factors such as policy development in the US and Europe, the provision of fresh support packages to support the faltering recovery in China as well as the on-going conflict between Russia and Ukraine, and Gaza and Israel.
- 4.4 Gilt yields / PWLB rates under the current governments tighter financial controls yield curve movements have become less volatile leading to more stable borrowing rates. It is assumed that the markets have already built in all the effects on gilt yields of the likely increases in Bank Rate and the poor inflation outlook, but markets are volatile, and forecasts will be reviewed on a regular basis.

Investment and Borrowing Rates

- 4.5 Investment returns have continued to grow sharply during the early part of 2023, however, have now flattened since the MPC move to hold the official bank rate at 5.25%. Rates are expected remain steady for the first half of 2024 before steadily reducing over the medium term, at which time longer term investments may become more attractive to try and secure higher rates for a longer period of time.
- 4.6 Borrowing interest rates have remained consistent for the majority of 2023 as institutions had priced in a number of bank rate increases well in advance. It is forecast that rates will steadily reduce over the coming months and years in anticipation of likely bank rate movements.
- 4.7 The Council's policy of avoiding new borrowing by running down spare cash balances has been an effective strategy to date. However, this needs to be carefully reviewed to avoid incurring higher borrowing costs at a later date, when authorities will be unable to avoid new borrowing to finance new capital expenditure and/or to refinance maturing debt.

5 Borrowing and Debt Strategy 2024/25 - 2033/34

- 5.1 The Council is currently maintaining an underborrowed position. This means that the capital borrowing need (the CFR), has not been fully funded with loan debt as cash supporting the Council's reserves, balances and cashflow has been used as a temporary measure. This strategy is prudent as borrowing rates are currently elevated and investment counterparty risk is relatively high.
- 5.2 Against this background and the risks within the economic forecast, and the current high level of borrowing rates, caution will be adopted with the 2024/25 treasury operations.
- 5.3 The section 151 (responsible) officer will monitor interest rates in the financial markets and adopt a pragmatic approach to changing circumstances. Any decisions will be reported at the next available opportunity.
- 5.4 **Borrowing in Advance of Need** The section 151 (responsible) officer, under delegated powers, will take the most appropriate form of borrowing depending on the prevailing interest rates at the time, taking into account the risks shown in the forecast above whilst considering future funding requirements. This may include borrowing in advance of future years' requirements.
- 5.5 The Council's policy on borrowing in advance of need is that it will not borrow more than, or in advance of, its needs purely in order to profit from the investment of the extra sums borrowed. Any decision to borrow in advance will be within forward-approved Capital Financing Requirement estimates

- and will be considered carefully to ensure that value for money can be demonstrated and that the Council can ensure the security of such funds.
- 5.6 Risks associated with any advance borrowing activity will be subject to prior appraisal and subsequent reporting through the mid-year or annual reporting mechanism.
- 5.7 The appropriate form of borrowing referred to in 5.4 considers both PWLB variable and fixed rate debt and the use of market instruments. At present non PWLB debt accounts for approximately 5.3% of the Capital Financing Requirement, excluding other long-term liabilities and the former WMCC debt administered by Dudley MBC.
- 5.8 Based on current borrowing, the forecast amount of borrowing outstanding at 1st April 2024 will be £315.174 million. The total Council borrowing includes £15m of variable market debt (4.8% of total debt, 3.1% of the CFR), and £10m of fixed rate market debt (3.2% of total debt, 2.1% of the CFR).
- 5.9 In addition to the above sources of funding, the Municipal Bond Agency, which was established in recent years, has begun to issue bonds on behalf of local authorities, and could therefore be a viable source of future funding. Consideration will be given in regard of this option as required.

Debt Rescheduling

- 5.10 No debt rescheduling, to date, has been undertaken during 2023/24. The section 151 (responsible) officer and the Council's treasury consultants will monitor prevailing rates for rescheduling opportunities in the future.
- 5.11 Any rescheduling will be in accordance with the strategy position outlined above. The reasons any rescheduling might take place could include:
 - to generate cash savings and/or discounted cash flow savings;
 - to help fulfil the treasury strategy;
 - to enhance the balance of the portfolio (amend the maturity profile and/or the balance of volatility).
- 5.12 There is no debt due to mature in 2024/25.
- 5.13 All rescheduling will be reported to the Audit Committee at the earliest meeting following its action.

Budgetary Impact of Borrowing Decisions

5.14 The current base budget and forecast for 2023/24 to 2026/27 identifies further additions to the Treasury Management budget which are incorporated in the Council's Medium Term Financial Strategy and shown below. These figures exclude the savings identified for Treasury Management in the Medium Term Financial Strategy:

Treasury Management Base	2023/24	2024/25	2025/26	2026/27
Budget Forecast Additions	£m	£m	£m	£m
Prudential Borrowing to fund ICT and Corporate Capital Programme	0.551	0.483	0.483	0.483
Prudential Borrowing for other projects	0.392	0.779	0.755	1.387
Total	0.943	1.262	1.238	1.870

- 5.15 The overall cost outlined in the above table will require a base revenue budget allocation of £1.262 million in 2024/25 which has been reflected in the budgets proposed for the year.
- 5.16 The budget process includes bids for projects requiring prudential borrowing such as ICT and corporate property maintenance. To the extent that the revenue consequences of borrowing are approved by Full Cabinet, the Treasury Management budget will be increased to enable the borrowing to be undertaken.

6. Treasury Management Limits on Activity

- 6.1 There are three debt-related treasury activity limits. The purpose of these is to restrain the activity of the treasury function within certain limits, thereby managing risk and reducing the impact of an adverse movement in interest rates. However, if these are set to be too restrictive, they will impair the opportunities to reduce costs and/or improve performance. The indicators are:
 - Upper limits on variable rate exposure this indicator identifies a maximum limit for variable interest rate borrowing based upon the expected net debt position.
 - Upper limits on fixed rate exposure this is similar to the previous indicator and covers a maximum limit on fixed interest rates.
 - Maturity structure of borrowing these gross limits are set to reduce the Council's exposure to large, fixed rate sums falling due for refinancing, and are required for upper and lower limits.

6.2 The Council is asked to approve the following limits:

• •		•				
	2024/25	2025/26	2026/27	2027	7/28	2028/29
	Upper	Upper	Upper	Upp		Upper
	£m	£m	£m	£ı	n	£m
Limits on fixed interest rates (net debt)	467.161	470.818	485.809	511	.376	517.493
Limits on variable interest rates (net debt)	140.148	141.245	145.742	153	.413	155.248
	2029/30	2030/31	2031/32	2032	2/33	2033/34
	Upper	Upper	Upper	Upp	oer	Upper
	£m	£m	£m	£ı	n	£m
Limits on fixed interest rates (net debt)	520.627	521.961	511.187	499.227		491.187
Limits on variable interest rates (net debt)	156.188	156.588	153.356	149.768		147.356
Local Indicator – Variable debt not to exceed 30% of total debt						
Maturity Structure of fixed interest rate borrowing						
All years			Lower			Upper
Under 12 months			0%		20%	
12 months to 2 years			0%		20%	
2 years to 5 years			0%			50%
5 years to 10 years			0%			50%
10 years to 20 years			0%		60%	
20 years to 30 years			0%			60%
30 years to 40 years			0%			80%
40 years to 50 years			0%		80%	
50 years and above			0% 80%		80%	

7 Investment Strategy 2024/25 - 2033/34

- 7.1 The DLUHC and CIPFA have extended the meaning of 'investments' to include both financial and non-financial investments. This report deals solely with financial investments, (as managed by the treasury management team). Non-financial investments, essentially the purchase of income yielding assets, are covered in the Council's Capital and Property Investment Strategies.
- 7.2 The Council's investment policy has regard to DLUHC's Guidance on Local Government Investments and the CIPFA Treasury Management in Public Services Code of Practice and Cross-Sectoral Guidance Notes 2021 (the CIPFA TM Code). The Council's investment priorities will be security first, then liquidity, and then yield.

- 7.3 In accordance with the above guidance from DLUHC and CIPFA, and in order to minimise the risk to investments, the Council applies minimum acceptable credit criteria in order to generate a list of highly creditworthy counterparties. This also enables diversification and thus the avoidance of concentration risk.
- 7.4 It is recognised that ratings will not be the sole determinant of the quality of an institution and that it is important to continually assess and monitor the financial sector on both a micro and macro basis and in relation to the economic and political environments in which institutions operate. The assessment will also take account of information that reflects the opinion of the markets. To this end the Council will engage with its advisors to monitor market pricing of credit default swaps² and overlay that information on top of the credit ratings.
- 7.5 Other information sources used will include the financial press, share price and other such information pertaining to the banking sector in order to establish the most robust scrutiny process on the suitability of potential investment counterparties.
- 7.6 The key objectives of the Council's investment strategy are primarily to safeguard the repayment of the principal and interest on its investments on time and secondly to ensure adequate liquidity. Investment return is the tertiary objective.
- 7.7 Investment risk benchmarks are simple guides to the maximum risk and so may be breached from time to time, depending on movements in interest rates and counterparty criteria. The purpose of the benchmark is that officers will monitor the current and trend position and amend the operational strategy to manage risk as conditions change.

19

² Credit default swap: this is a form of 'insurance' taken out by investors to protect themselves if a borrower fails to make repayments when they fall due.

7.8 Ratings agencies provide details of historic defaults by financial institutions. The historic default tables are shown below and indicate the average risk of default for each type of institution. Highlighted figures indicate those institutions with a rating and investment period that would meet the Council's investment criteria. The subsequent table indicates the maximum expected risk that the Council would likely to be exposed to for each investment duration. The highlighted sections indicate the acceptable investment periods within this Strategy for each type of credit rating. It should be noted that these benchmarks are an indication of average default and would not constitute an expectation of loss against a particular investment.

	Length of Investment (Years)			
Rating Type	1	2		
AAA	0.04%	0.09%		
AA	0.02%	0.04%		
Α	0.05%	0.13%		
BBB	0.14%	0.38%		
ВВ	0.64%	1.85%		
В	2.73%	6.63%		
CCC	18.60%	26.52%		
	1 year	2 years		
Maximum	0.05%	0.09%		

- 7.9 Security: The Council's maximum security risk benchmark for the current portfolio, when compared to these historic default tables, is:
 - 0.09% historic risk of default when compared to the whole portfolio. Note this benchmark is an average risk default measure and would not constitute an expectation of loss against a particular investment.
- 7.10 Liquidity In respect of this area the Council seeks to maintain:
 - Adequate liquid short-term deposits available with a week's notice.
 - Weighted Average Life (WAL, average life of all investments held by the Council) benchmark is expected to be 0.25 years, with a maximum WAL of 0.75 years.
- 7.11 Yield Local measures of yield benchmarks are:
 - Investments Returns above the annual average SONIA rate (Sterling Overnight Interbank Average rate). SONIA is the weighted average deposit rate for overnight trades of counterparties with very high creditworthiness.

- 7.12 The initial budget for 2023/24 assumed a return for in-house investments of 4.00% in line with interest rate forecasts at the time, however since then several rate rises have occurred which have pushed market rates to a higher level. Current forecasts and performance to date suggest that the average rate of return will be in the region of 4.75% for 2023/24. Additional interest earned as a result of this increase will be used to support the overall Council financial position or contributed to treasury reserves to support future Medium Term Financial Strategies for the Council.
- 7.13 For 2024/25, the target rate for the investment return is 5.00% for the Council's investments. This rate takes account of the current forecast interest rates alongside the councils' current investment strategy. The risk that interest rates do not remain at the level predicted is acknowledged and will be monitored throughout the year and any significant variance to the estimate reported.

8 Investment Counterparty Selection Criteria

- 8.1 The main principle governing the Council's investment criteria is the security of its investments, although the yield or return on the investment is also a key consideration. After this main principle, the Council will ensure:
 - It maintains a policy covering both the categories of investment types it
 will invest in, criteria for choosing investment counterparties with
 adequate security, and the monitoring of these counterparties.
 - It has sufficient liquidity in its investments. For this purpose, it will set out procedures for determining the maximum periods for which funds may be prudently committed. These procedures also apply to the Council's prudential indicators covering the maximum principal sums invested.
- 8.2 Credit rating information is supplied by the Council's treasury consultants (Link Group) on all active counterparties that comply with the criteria below. Any counterparty failing to meet the criteria would be omitted from the counterparty list. Any rating changes, rating watches (notification of a likely change), rating outlooks (notification of a possible longer-term change) are provided to officers almost immediately after they occur, and this information is considered before dealing.

- 8.3 The criteria for providing a pool of high-quality investment counterparties are:
 - Banks Good credit quality. The Council will only use banks which are:
 - i. UK banks; and/or
 - ii. Non-UK and domiciled in a country which has a minimum Sovereign long-term rating of AAA

and have, as a minimum, the following credit ratings:

	Rating Agency			
	Fitch	Moody's	Standard & Poor's	
Long-Term	A-	A3	A-	
Short-Term	F1	P1	A1	

- The Council's own banker (currently Barclays) for transactional purposes if the Council's bank falls below the criteria detailed above, balances will be restricted to no more than £4 million, and invested on an overnight basis only. Otherwise, the same criteria will apply as those to other banks.
- Bank subsidiary and treasury operations the Council will use these
 where the parent bank has provided an appropriate guarantee or has
 the necessary ratings outlined above. Where a bank has a group
 structure, limits set will relate to the group in its entirety rather than
 separately to the individual institutions within it.
- Building Societies the Council will continue to consider all societies that meet the ratings for banks outlined above.
- Money Market Funds (CNAV and LVNAV) AAA (rated AAA by at least two credit rating agencies).
- Local authorities (including combined authorities, police and fire authorities) Excluding those who have issued a Section 114 notice.
- UK Government (including gilts, Treasury Bills, and the Debt Management Office).
- Supranational institutions. These are multilateral banks (i.e. European Investment Bank).

- 8.4 Housing Revenue Account (HRA) Self-Financing Following the introduction of the HRA Self-Financing regime in April 2012 local authorities are required to recharge the interest on balances between the HRA and General Fund. This is due to differences between the HRA borrowing and the HRA CFR (underlying need to borrow). Interest on the unfunded or overfunded element will be charged at the average rate of debt. Given the expected cashflow this will be broadly neutral to both the General Fund and HRA over time.
- 8.5 **Country and sector considerations** Due care will be taken to consider the country, group and sector exposure of the Council's investments. In addition to an acceptable bank and sovereign rating:
 - no more than £3m per non-UK country will be invested at any time;
 - limits in place above will apply to group companies;
 - limits will be monitored regularly for appropriateness.
- 8.6 Additional requirements under the Code of Practice require the Council to use supplementary information in addition to credit ratings. Whilst the above criteria relies primarily on the application of credit ratings to provide a pool of appropriate counterparties for officers to use, additional operational market information will be applied before making any specific investment decision from the agreed list. This additional market information (e.g. credit default swaps, negative rating watches/outlooks) will be applied to compare the relative security of differing investment counterparties.
- 8.7 The time and monetary limits for institutions on the Council's counterparty list are as follows:

	Fitch	Moody's	Standard & Poor's	Money Limit	Time Limit
	Minimum acceptable criteria				
UK Banks	F1/AA-	P1/Aa3	A1/AA-	£8m	2 yrs
	F1/A-	P1/A3	A1/A-	£6m	1 yr
Foreign Banks (AAA sovereign rating)	F1/A-	P1/A3	A1/A-	£3m	1 yr
Building Societies	F1/A-	P1/A3	A1/A-	£4m	9 Months
Money Market Funds (CNAV & LVNAV)	AAAmmf	Aaa-mf	AAAm	£8m	Variable
Treasury Bills & Gilts, Debt Management Office	F1/AA-	P1 /Aa3	A1/AA	Unlimited	Variable
Local Authorities	-	-	-	£10m	2 yrs

8.8 All limits are per institution, except for foreign banks, where the limit is per AAA-rated sovereign nation.

- 8.9 On occasions the Council may consider investment opportunities, which are in line with the Council's plans and objectives, but which do not meet the criteria outlined above. Where this is the case prior consideration must be given to the criteria outlined above, and approval sought from the section 151 (responsible) officer and Full Council.
- 8.10 **Investment treasury indicator and limit** total principal funds invested for greater than 365 days. These limits are set with regard to the Council's liquidity requirements and to reduce the need for early repayment of an investment and are based on the availability of funds after each year-end.

The Council is asked to approve the treasury indicator and limit:

Maximum principal sums invested > 365 days			
	2023/24 to 2033/34 £m		
Principal sums invested > 365 days	15		

- 8.11 **Economic Investment Considerations** It is expected that the Bank Rate will remain at an elevated level for a period of time before it begins to gradually reduce over the medium term. The Council's investment decisions are based on comparisons between the Bank Rate changes priced into market rates against the Council's and adviser's own forecasts.
- 8.12 The criteria for choosing counterparties set out above provide a sound approach to investment in "normal" market circumstances. Whilst Members are asked to approve these base criteria above, under exceptional current market conditions the section 151 (responsible) officer may temporarily restrict further investment activity to those counterparties considered of higher credit quality than the minimum criteria set out for approval. These restrictions will remain in place until the banking system returns to "normal" conditions. Similarly, the time periods for investments will be restricted.
- 8.13 Environmental, Social and Governance (ESG)- The Council acknowledges that ESG factors are becoming more of a consideration within treasury markets, and it will, where appropriate, take into account these indicators when making investment and borrowing decisions. However, it should be noted that, at this time there is limited market information available about some ESG factors, including a universal grading system for such considerations. The Council will continue to prioritise the security, liquidity and yield criteria when making investment decision and will use the council investment counterparty selection criteria to support these decisions.
- 8.14 **Property Investment Strategy –** The Council has a separately approved Property Investment Strategy. The Strategy seeks to ensure that the Council's property related investment is carried out in accordance with an approved process and complies with published guidance on local government capital, treasury management and investments. The strategy

along with the decision-making criteria are revised and approved on a regular basis.

9 Treasury Management Scheme of Delegations

9.1 The following outlines the key responsibilities relating to treasury management:

Full Council

- receiving and reviewing reports on treasury management policies, practices and activities;
- approval of annual and mid-year strategy;
- full powers in relation to all borrowing and investment matters.

Audit Committee

- receiving and reviewing reports on treasury management policies, practices and activities and making recommendations to Full Council;
- considers amendments to the authority's adopted clauses, treasury management strategy statement and treasury management practices;
- receiving periodic monitoring reports and an annual outturn report;
- budget consideration and approval;
- considers the division of responsibilities;

The S151 (responsible) officer

- recommending clauses, treasury management policy/practices for approval, reviewing the same regularly, and monitoring compliance;
- submitting regular treasury management policy reports;
- submitting budgets and budget variations;
- receiving and reviewing management information reports;
- reviewing the performance of the treasury management function;
- ensuring the adequacy of treasury management resources and skills, and the effective division of responsibilities within the treasury management function;
- considers the selection of external service providers and agreeing terms of appointment;
- ensuring the adequacy of internal audit, and liaising with external audit;
- preparation of a capital strategy to include capital expenditure, capital financing, non-financial investments, and treasury management;
- ensuring that the capital strategy is prudent, sustainable, affordable and prudent in the long term and provides value for money;
- ensuring that due diligence has been carried out on all treasury and nonfinancial investments in accordance with the risk appetite of the authority;
- ensure that the authority has appropriate legal powers to undertake expenditure on non-financial assets and their financing;
- ensuring the proportionality of all investments so that the authority does not undertake a level of investing which exposes the authority to an excessive level of risk compared to its financial resources;
- ensuring that an adequate governance process is in place for the approval, monitoring and on-going risk management of all non-financial investments and long-term liabilities;

- provision of information to members on all non-treasury investments including material investments in subsidiaries, joint ventures, loans, and financial guarantees;
- ensuring that members are adequately informed and understand the risk exposures taken on by an authority;
- ensuring that the authority has adequate expertise, either in house or externally provided, to carry out the above;
- creation of Treasury Management Practices which specifically deal with how non treasury investments will be carried out and managed.

The Treasury Accountant

- execution of transactions;
- adherence to agreed policies and practices on a day-to-day basis;
- maintaining relationships with counterparties and external service providers;
- supervising treasury management staff;
- monitoring performance on a day-to-day basis;
- submitting management information reports to the responsible officer;
- identifying and recommending opportunities for improved practices.

10 Policy on the use of External Service Providers

- 10.1 The Council uses Link Group, Link Treasury Services Limited as its external treasury management advisors. The company provides a range of services which include:
 - Technical support on treasury matters and capital finance issues;
 - Economic and interest rate analysis;
 - Debt services which include advice on the timing of borrowing;
 - Debt rescheduling advice surrounding the existing portfolio;
 - Generic investment advice on interest rates, timing, and investment instruments;
 - Credit ratings/market information service from the three main credit rating agencies.
- 10.2 The Council recognises that responsibility for treasury management decisions remains with the organisation at all times and will ensure that undue reliance is not placed upon our external service providers.
- 10.3 It also recognises that there is value in employing external providers of treasury management services in order to acquire access to specialist skills and resources. The Council will ensure that the terms of their appointment and the methods by which their value will be assessed are properly agreed and documented, and subjected to regular review.

11 Member and Officer Training

- 11.1 The CIPFA Code states that it is required that "all organisations have a formal and comprehensive knowledge and skills or training policy for the effective acquisition and retention of treasury management knowledge and skills for those responsible for management, delivery, governance and decision making."
- 11.2 The Council regularly reviews the skills and knowledge required for members and officers who have a role in treasury management. A log is maintained of all officer training in relation to treasury and training materials and good practice advice is regularly shared. For Members with responsibility for Treasury, the Council arrange for annual training, delivered by Link Group, to be delivered to all members of Audit Committee in addition to ad hoc member seminars as required.
- 11.3 In support of the Code's training requirements, CIPFA's Better Governance Forum and Treasury Management Network have produced a 'self-assessment by members responsible for the scrutiny of treasury management', which is available from the CIPFA website to download.

12 Use of Brokers

- 12.1 The Council uses a number of brokers on a regular basis, as well as dealing directly with leading institutions. Wherever possible, the Council tends to spread its business amongst them, but it must be emphasised that this will not always be possible.
- 12.2 Brokers currently being used are: -
 - BGC Brokers
 - ICAP
 - Imperial Treasury Services
 - King & Shaxson
 - RP Martins
 - Tradition
 - Tullet Prebon
- 12.3 The limited function performed by brokers is acknowledged, however, the Council would expect to be informed if a broker had any doubts about an organisation we were dealing with.

13 Car Loan Scheme

- 13.1 The Council offers a car loan scheme to essential and approved casual users. The scheme is intended to offer competitive, but not subsidised, rates to members of staff who require a car for work.
- 13.2 The flat rate at present is 2.78% which equates to an APR of 5.25%.
- 13.3 The rate is reviewed annually as part of the Treasury Management Strategy and agreed based on annuity rate offered by the Public Works Loans Board (PWLB). The five-year rate issued in PWLB notice 467/23 was 5.32% which would result in a car loan rate of 6.32%. The car loan scheme operates on a flat rate calculation that equates to 3.38% in order to achieve a 6.32% APR.
- 13.4 For illustration, the monthly payment (interest and principal) on a £5,000 5-year loan would increase to £168.92 compared to the current £139.16.
- 13.5 It is recommended that the scheme rate be amended to a flat rate of 3.38% (6.32% APR) to reflect the Council's current costs of borrowing.



Email: bss@solihull.gov.uk

www.solihull.gov.uk

